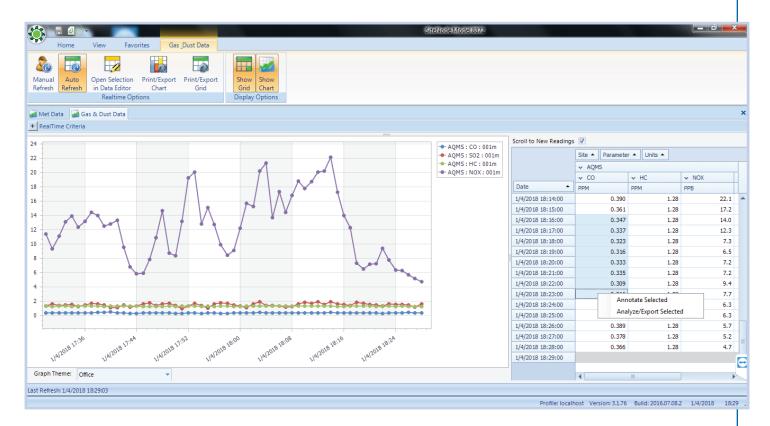




# Stack Test Data Collection With Virtual Logger

# **Features**

- No Special Hardware required- standard Windows PC, digital connection to analyzers or off-the-shelf I/O modules for 4-20mA and relay outputs
- Graphical Chart Trend with Tabular Data
- Drag-select / right click 'instant average'
- Easy export / copy into Excel test sheets/forms
- Optional 'walk through' sequencing for multi-point tests
- Preconfigured instrument / sequence templates available
- Calibration sequencing / reports



Agilaire's AV-Test program includes its tester-friendly AV-Trend software with a virtual 'software' data logger and control system, allowing your PC/laptop to be used as the test system hardware. Background service performs data acquisition via off-the-shelf 4-20mA modules or Modbus connection to gas analyzers. Calibration and/or test sequencing and control of solenoid valves can also be run via off-the-shelf relay modules.

AV-Test stores data (5-second to 1-minute intervals) for trend displays, and the user can easily select records for 'on the fly' averaging or copy/paste to existing Excel test forms.

AV-Test can also be programmed with multi-level tests, allowing the user to 'walk through' a test sequence, manually determining the data averaging periods, with the averages of each test level stored in a single sequence record, easily exported or recalled in a standard report.

# Agilaire's AV-Test Digital Strip Chart and Trending System generates graphic charts like these with just a few mouse clicks!

## **User-Friendly Windows Interface**

Combines the power of multi-tasking with the ease of Windows. Allows operator to view one or more charts simultaneously, click the mouse to instantly see a table of the chart data, or generate a printout by simply selecting Print Chart or Print Grid from the top ribbon.

#### **Low Cost**

No special data logger hardware required, inexpensive off the shelf I/O modules.

#### **Modbus-Friendly**

Can be interfaced to major brand analyzers (Thermo, API) via Ethernet interface.

#### **Convenient Memo Capability**

Tester can add annotations to data or use the general logbook to store notes, with date/time stamps, category, and username recorded.

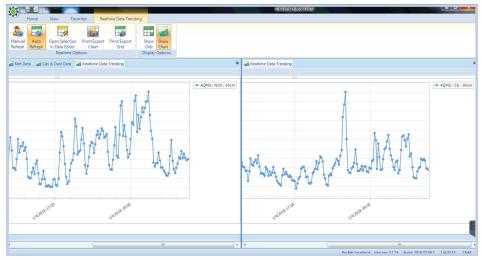
### **Flexible Data Reporting**

Reports can be generated in graphical or tabular formats.

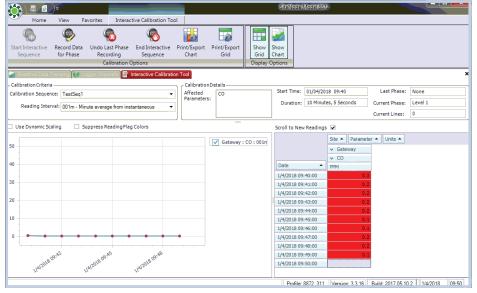
Output can be viewed, printed, or saved to a file in a variety of formats (CSV, XLS, HTML, PDF, etc).



Attach memos to points of interest



View multiple charts simultaneously



Run programmed sequences



2904-B Tazewell Pike, Suite A Knoxville, TN 37918

865-927-9440 phone 865-927-9552 fax info@agilaire.com email www.agilaire.com web